

#### For Research Use Only

# IHCeasy Ezrin Ready-To-Use IHC Kit

## Catalog Number: KHC0094

#### **General Information**

Sample type: FFPE tissue Cited sample type: Reactivity: Human, Mouse **Cited Reactivity:** 

Assay typ Immunohistochemistry Primary antibody type: Rabbit Polyclonal Secondary antibody type: Polymer-HRP-Goat anti-Rabbit

## **Kit Component**

Component	Size	Concentration
Antigen Retrieval Buffer	100 mL	50×
Washing Buffer	100 mL ×2	20×
Blocking Buffer	5 mL	RTU
Primary Antibody	5 mL	RTU
Secondary Antibody	5 mL	RTU
Chromogen Component A	0.2 mL	RTU
Chromogen Component B	4 mL	RTU
Signal Enhancer	5 mL	RTU
Counter Staining Reagent	5 mL	RTU
Mounting Media	5 mL	RTU
Control Slide	1 slide (Optional)	FFPE
Datasheet	1 Сору	
Manual	1 Сору	

## **Storage Instructions**

All the reagents are stored at 2-8°C. The kit is stable for 6 months from the date of receipt.

Background

Three closely related proteins, Ezrin, Radixin, and Moesin, or named as ERM family, work as cross-linkers between plasma membranes and actin-based cytoskeletons. Emerging evidence suggest that Ezrin is an oncogene protein, as high levels of Ezrin are associated with metastatic behavior in various types of cancer such as osteosarcoma, lung cancer, colorectal cancer, breast cancer, etc.. Ezrin is also involved in EMT (Epithelial-Mesenchymal Transition) progress.

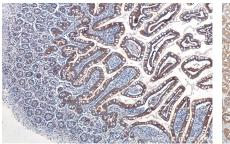
# Synonyms

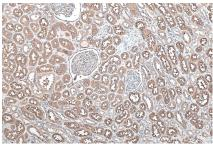
CVIL, CVL, Cytovillin, EZR, Ezrin, p81, VIL2, Villin 2

For technical support and original validation data for this product please contact: T: 1 (888) 4PTGLAB (1-888-478-4522) (toll E: proteintech@ptglab.com free in USA), or 1(312) 455-8498 (outside W: ptglab.com USA)

This product is exclusively available under Proteintech Group brand and is not available to purchase from any other manufacturer.

# Selected Validation Data



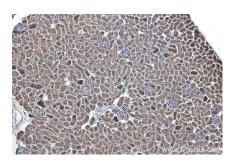




Immunohistochemical analysis of paraffinembedded human small intestine tissue slide using KHC0094 (Ezrin IHC Kit).

Immunohistochemical analysis of paraffinembedded human kidney tissue slide using KHC0094 (Ezrin IHC Kit).

Immunohistochemical analysis of paraffinembedded mouse stomach tissue slide using KHC0094 (Ezrin IHC Kit).



Immunohistochemical analysis of paraffinembedded mouse kidney tissue slide using KHC0094 (Ezrin IHC Kit).