



# IHCeasy Secretogranin II Ready-To-Use IHC Kit

Catalog Number: KHC0203

**General Information** 

Sample type: FFPE tissue Cited sample type: Reactivity: Human, Mouse, Rat Cited Reactivity: Assay type: Immunohistochemistry Primary antibody type: Rabbit Polyclonal

Secondary antibody type: Polymer-HRP-Goat anti-Rabbit

#### Kit Component

| Component                | Size               | Concentration |
|--------------------------|--------------------|---------------|
| Antigen Retrieval Buffer | 100 mL             | 50×           |
| Washing Buffer           | 100 mL ×2          | 20×           |
| Blocking Buffer          | 5 mL               | RTU           |
| Primary Antibody         | 5 mL               | RTU           |
| Secondary Antibody       | 5 mL               | RTU           |
| Chromogen Component A    | 0.2 mL             | RTU           |
| Chromogen Component B    | 4 mL               | RTU           |
| Signal Enhancer          | 5 mL               | RTU           |
| Counter Staining Reagent | 5 mL               | RTU           |
| Mounting Media           | 5 mL               | RTU           |
| Control Slide            | 1 slide (Optional) | FFPE          |
| Datasheet                | 1 Copy             |               |
| Manual                   | 1 Copy             |               |

#### Storage Instructions

All the reagents are stored at 2-8°C. The kit is stable for 6 months from the date of receipt.

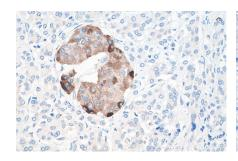
#### Background

SCG2, also known as secretogranin II or Chromogranin C, is a member of the chromogranin/secretogranin family of neuroendocrine secretory proteins. It is widely distributed in nervous and endocrine tissues, and abundant in neuroendocrine granules. In the brain secretogranin II is almost completely processed to secretoneurin, a peptide involved in neurite outgrowth, neuroprotection and neuronal plasticity.

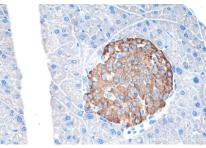
## Synonyms

CHGC, Chromogran in~C, SCG2, Secreto gran in~2, Secreto gran in~II, SgII, SN~

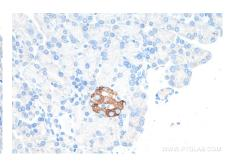
### Selected Validation Data



Immunohistochemical analysis of paraffinembedded human pancreas cancer tissue slide using KHC0203 (Secretogranin II IHC Kit).



Immunohistochemical analysis of paraffinembedded mouse pancreas tissue slide using KHC0203 (Secretogranin II IHC Kit).



Immunohistochemical analysis of paraffinembedded rat pancreas tissue slide using KHC0203 (Secretogranin II IHC Kit).