



## IHCeasy Perilipin 5 Ready-To-Use IHC Kit

Catalog Number: KHC0230

**General Information** 

Sample type: FFPE tissue Cited sample type: Reactivity: Human, Mouse, Rat Cited Reactivity: Assay type: Immunohistochemistry Primary antibody type: Rabbit Polyclonal

Secondary antibody type: Polymer-HRP-Goat anti-Rabbit

## Kit Component

Component	Size	Concentration
Antigen Retrieval Buffer	100 mL	50×
Washing Buffer	100 mL ×2	20×
Blocking Buffer	5 mL	RTU
Primary Antibody	5 mL	RTU
Secondary Antibody	5 mL	RTU
Chromogen Component A	0.2 mL	RTU
Chromogen Component B	4 mL	RTU
Signal Enhancer	5 mL	RTU
Counter Staining Reagent	5 mL	RTU
Mounting Media	5 mL	RTU
Control Slide	1 slide (Optional)	FFPE
Datasheet	1 Copy	
Manual	1 Copy	

**Storage Instructions** 

All the reagents are stored at 2-8°C. The kit is stable for 6 months from the date of receipt.

Background

Perilipin 5 (also known as LSDP5/OXPAT) is a lipid droplet (LD) coat protein that promotes association of LDs with mitochondria and is mainly present in tissues with a high fat-oxidative capacity, such as heart, skeletal muscles and brown adipose tissue. It plays an important role in the regulation of cardiac lipid storage and function.


**Synonyms** 

LSDP5, OXPAT, Perilipin 5, PLIN5

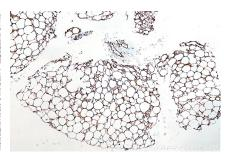
## Selected Validation Data



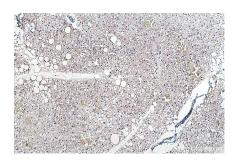
Immunohistochemical analysis of paraffinembedded human liver cancer tissue slide using KHC0230 (Perilipin 5 IHC Kit).



Immunohistochemical analysis of paraffinembedded mouse brown adipose tissue slide using KHC0230 (Perilipin 5 IHC Kit).



Immunohistochemical analysis of paraffinembedded mouse brown adipose tissue slide using KHC0230 (Perilipin 5 IHC Kit).



Immunohistochemical analysis of paraffinembedded rat brown adipose tissue slide using KHC0230 (Perilipin 5 IHC Kit).