

#### For Research Use Only

# IHCeasy PCK2 Ready-To-Use IHC Kit

## Catalog Number: KHC0232

#### **General Information**

Sample type: FFPE tissue Cited sample type: Reactivity: Human, Rat **Cited Reactivity:** 

Assay typ Immunohistochemistry Primary antibody type: Mouse Monoclonal Secondary antibody type: Polymer-HRP-Goat anti-Mouse

## **Kit Component**

Component	Size	Concentration
Antigen Retrieval Buffer	100 mL	50×
Washing Buffer	100 mL ×2	20×
Blocking Buffer	5 mL	RTU
Primary Antibody	5 mL	RTU
Secondary Antibody	5 mL	RTU
Chromogen Component A	0.2 mL	RTU
Chromogen Component B	4 mL	RTU
Signal Enhancer	5 mL	RTU
Counter Staining Reagent	5 mL	RTU
Mounting Media	5 mL	RTU
Control Slide	1 slide (Optional)	FFPE
Datasheet	1 Сору	
Manual	1 Сору	

## **Storage Instructions**

All the reagents are stored at 2-8°C. The kit is stable for 6 months from the date of receipt.

Background

PCK2(phosphoenolpyruvate carboxykinase [GTP], mitochondrial) is also named as PEPCK2, PEPCK-M and belongs to the phosphoenolpyruvate carboxykinase [GTP] family. It catalyses the irreversible conversion of oxaloacetate to phosphoenolpyruvate, an important initial step in hepatic gluconeogenesis. Defects in PCK2 are the cause of mitochondrial phosphoenolpyruvate carboxykinase deficiency (M-PEPCKD).

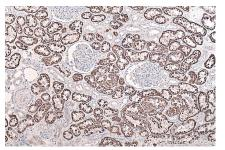
# Synonyms

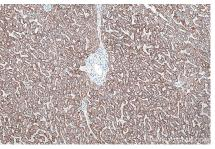
PCK2, PEPCK, PEPCK M, PEPCK2

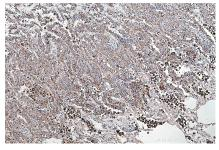
For technical support and original validation data for this product please contact: T: 1 (888) 4PTGLAB (1-888-478-4522) (toll E: proteintech@ptglab.com free in USA), or 1(312) 455-8498 (outside W: ptglab.com USA)

This product is exclusively available under Proteintech Group brand and is not available to purchase from any other manufacturer.

# Selected Validation Data



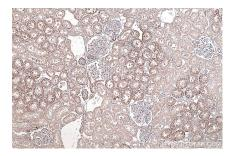




Immunohistochemical analysis of paraffinembedded human kidney tissue slide using KHC0232 (PCK2 IHC Kit).

Immunohistochemical analysis of paraffinembedded human liver tissue slide using KHC0232 (PCK2 IHC Kit).

Immunohistochemical analysis of paraffinembedded human lung cancer tissue slide using KHC0232 (PCK2 IHC Kit).



Immunohistochemical analysis of paraffinembedded rat kidney tissue slide using KHC0232 (PCK2 IHC Kit).