

For Research Use Only

IHCeasy C1QC Ready-To-Use IHC Kit

Catalog Number: KHC0372

General Information

Sample type: FFPE tissue Cited sample type: Reactivity: Human, Mouse **Cited Reactivity:**

Assay typ Immunohistochemistry Primary antibody type: Rabbit Polyclonal Secondary antibody type: Polymer-HRP-Goat anti-Rabbit

Kit Component

Component	Size	Concentration
Antigen Retrieval Buffer	100 mL	50×
Washing Buffer	100 mL ×2	20×
Blocking Buffer	5 mL	RTU
Primary Antibody	5 mL	RTU
Secondary Antibody	5 mL	RTU
Chromogen Component A	0.2 mL	RTU
Chromogen Component B	4 mL	RTU
Signal Enhancer	5 mL	RTU
Counter Staining Reagent	5 mL	RTU
Mounting Media	5 mL	RTU
Control Slide	1 slide (Optional)	FFPE
Datasheet	1 Сору	
Manual	1 Сору	

Storage Instructions

All the reagents are stored at 2-8°C. The kit is stable for 6 months from the date of receipt.

Background

The first component of complement C1, is a calcium-dependent complex of the 3 subcomponents C1q, C1r, and C1s. C1q is composed of 18 polypeptide chains: six A-chains, six B-chains, and six C-chains. Each chain contains a collagen-like region located near the N terminus and a C-terminal globular region. Deficiency of C1q has been associated with lupus erythematosus and glomerulonephritis. Primary antibody in this kit is raised against C1qC which is the C-chain polypeptide of human complement subcomponent C1q.

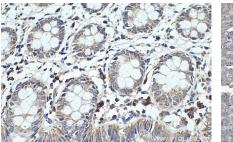
Synonyms

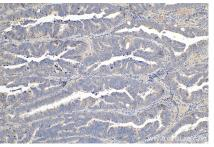
C1Q C, C1qC, C1QG

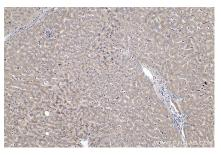
For technical support and original validation data for this product please contact: T: 1 (888) 4PTGLAB (1-888-478-4522) (toll E: proteintech@ptglab.com free in USA), or 1(312) 455-8498 (outside W: ptglab.com USA)

This product is exclusively available under Proteintech Group brand and is not available to purchase from any other manufacturer.

Selected Validation Data



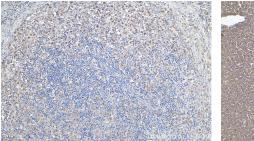




Immunohistochemical analysis of paraffinembedded human colon tissue slide using KHC0372 (C1QC IHC Kit).

Immunohistochemical analysis of paraffinembedded human colon cancer tissue slide using KHC0372 (C1QC IHC Kit).

Immunohistochemical analysis of paraffinembedded human liver tissue slide using KHC0372 (C1QC IHC Kit).



Immunohistochemical analysis of paraffinembedded human lymphoma tissue slide using KHC0372 (C1QC IHC Kit).

