

For Research Use Only

IHCeasy CHCHD2 Ready-To-Use IHC Kit

Catalog Number: KHC0410

General Information

Sample type: FFPE tissue Cited sample type: Reactivity: Human, Mouse **Cited Reactivity:**

Assay type: Immunohistochemistry Primary antibody type: Rabbit Polyclonal Secondary antibody type: Polymer-HRP-Goat anti-Rabbit

Kit Component

Component	Size	Concentration
Antigen Retrieval Buffer	100 mL	50×
Washing Buffer	100 mL ×2	20×
Blocking Buffer	5 mL	RTU
Primary Antibody	5 mL	RTU
Secondary Antibody	5 mL	RTU
Chromogen Component A	0.2 mL	RTU
Chromogen Component B	4 mL	RTU
Signal Enhancer	5 mL	RTU
Counter Staining Reagent	5 mL	RTU
Mounting Media	5 mL	RTU
Control Slide	1 slide (Optional)	FFPE
Datasheet	1 Сору	
Manual	1 Сору	

Storage Instructions

All the reagents are stored at 2-8°C. The kit is stable for 6 months from the date of receipt.

Background

CHCHD2 is a widely expressed mitochondrion-localized protein. CHCHD2 contains a C-terminal CHCH (coiled-coil helix coiled-coil helix) domain. The function of the CHCH domain is not well understood, and the few characterized proteins that harbor this domain have diverse functions. Mutations in CHCHD2 gene have been reported in autosomal dominant Parkinson's disease (ADPD).

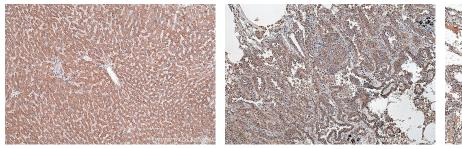
Synonyms

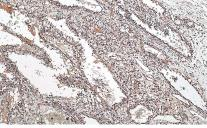
C7orf17, CHCHD2, MNRR1, NS2TP

For technical support and original validation data for this product please contact: T: 1 (888) 4PTGLAB (1-888-478-4522) (toll E: proteintech@ptglab.com free in USA), or 1(312) 455-8498 (outside W: ptglab.com USA)

This product is exclusively available under Proteintech Group brand and is not available to purchase from any other manufacturer.

Selected Validation Data

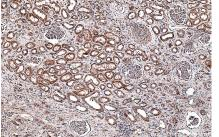




Immunohistochemical analysis of paraffinembedded human liver tissue slide using KHC0410 (CHCHD2 IHC Kit).

Immunohistochemical analysis of paraffinembedded human lung cancer tissue slide using KHC0410 (CHCHD2 IHC Kit).

Immunohistochemical analysis of paraffinembedded human renal cell carcinoma tissue slide using KHC0410 (CHCHD2 IHC Kit).



Immunohistochemical analysis of paraffinembedded human renal cell carcinoma(NAT) tissue slide using KHC0410 (CHCHD2 IHC Kit).



Immunohistochemical analysis of paraffinembedded mouse liver tissue slide using KHC0410 (CHCHD2 IHC Kit).