



# IHCeasy HP Ready-To-Use IHC Kit

Catalog Number: KHC0425

General Information

Sample type: FFPE tissue Cited sample type: Reactivity: Human Cited Reactivity: Assay type: Immunohistochemistry Primary antibody type: Mouse Monoclonal

Secondary antibody type: Polymer-HRP-Goat anti-Mouse

## Kit Component

Component	Size	Concentration
Antigen Retrieval Buffer	100 mL	50×
Washing Buffer	100 mL ×2	20×
Blocking Buffer	5 mL	RTU
Primary Antibody	5 mL	RTU
Secondary Antibody	5 mL	RTU
Chromogen Component A	0.2 mL	RTU
Chromogen Component B	4 mL	RTU
Signal Enhancer	5 mL	RTU
Counter Staining Reagent	5 mL	RTU
Mounting Media	5 mL	RTU
Control Slide	1 slide (Optional)	FFPE
Datasheet	1 Copy	
Manual	1 Copy	

#### **Storage Instructions**

All the reagents are stored at 2-8°C. The kit is stable for 6 months from the date of receipt.

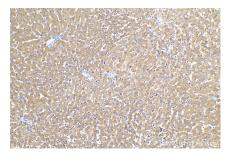
### Background

HP(Haptoglobin) is also named as zonulin and belongs to the peptidase S1 family. HP, a plasma glycoprotein that binds free hemoglobin, has a tetrameric structure of 2 alpha and 2 beta polypeptides that are covalently associated by disulfide bonds. Recent studies of haptoglobin show that certain oligosaccharide structures predominate in different diseases. For example, a highly-fucosylated structure is found in breast cancer and ovarian cancer, highly-sialylated structures in Crohn's disease and highly branched structures in alcoholic liver disease and fucosylated haptoglobin is a good serum marker for pancreatic cancer.

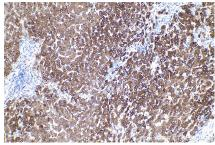
### **Synonyms**

BP, HAPT, haptoglobin, HP, HP2 ALPHA 2, HPA1S, Zonulin

### Selected Validation Data



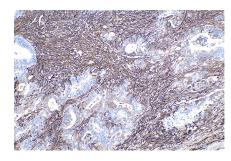
Immunohistochemical analysis of paraffinembedded human liver tissue slide using KHC0425 (HP IHC Kit).



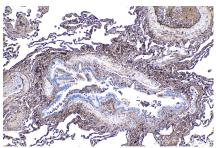
Immunohistochemical analysis of paraffinembedded human liver cancer tissue slide using KHC0425 (HP IHC Kit).



Immunohistochemical analysis of paraffinembedded human cervical cancer tissue slide using KHC0425 (HP IHC Kit).



Immunohistochemical analysis of paraffinembedded human colon cancer tissue slide using KHC0425 (HP IHC Kit).



Immunohistochemical analysis of paraffinembedded human lung tissue slide using KHC0425 (HP IHC Kit).