

For Research Use Only

IHCeasy IFI30 Ready-To-Use IHC Kit

Catalog Number: KHC0429

General Information

Sample type: FFPE tissue Cited sample type: Reactivity: Human **Cited Reactivity:**

Assay typ Immunohistochemistry Primary antibody type: Rabbit Polyclonal Secondary antibody type: Polymer-HRP-Goat anti-Rabbit

Kit Component

Component	Size	Concentration
Antigen Retrieval Buffer	100 mL	50×
Washing Buffer	100 mL ×2	20×
Blocking Buffer	5 mL	RTU
Primary Antibody	5 mL	RTU
Secondary Antibody	5 mL	RTU
Chromogen Component A	0.2 mL	RTU
Chromogen Component B	4 mL	RTU
Signal Enhancer	5 mL	RTU
Counter Staining Reagent	5 mL	RTU
Mounting Media	5 mL	RTU
Control Slide	1 slide (Optional)	FFPE
Datasheet	1 Сору	
Manual	1 Сору	

Storage Instructions

All the reagents are stored at 2-8°C. The kit is stable for 6 months from the date of receipt.

Background

IFI30(interferon, gamma-inducible protein 30) is also named as IP30, GILT, IFI-30, MGC32056, IFI30 and belongs to the GILT family. It can facilitate the processing and presentation to antigen-specific T cells of protein antigens containing disulfide bonds. IFI30 is inducibly up-regulated by IFN-g, as are MHC class II molecules, the associated invariant chain, and HLA-DM, which catalyses peptide loading in MIICs.

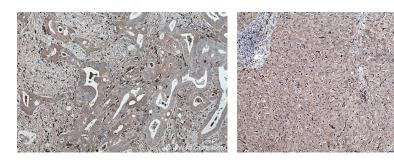
Synonyms

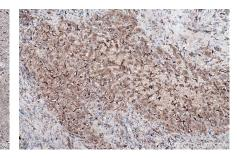
GILT, IFI 30, IFI30, IP30

For technical support and original validation data for this product please contact: T: 1 (888) 4PTGLAB (1-888-478-4522) (toll E: proteintech@ptglab.com free in USA), or 1(312) 455-8498 (outside W: ptglab.com USA)

This product is exclusively available under Proteintech Group brand and is not available to purchase from any other manufacturer.

Selected Validation Data

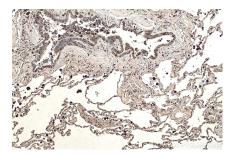




Immunohistochemical analysis of paraffinembedded human colon cancer tissue slide using KHC0429 (IFI30 IHC Kit).

Immunohistochemical analysis of paraffinembedded human liver tissue slide using KHC0429 (IFI30 IHC Kit).

Immunohistochemical analysis of paraffinembedded human liver cancer tissue slide using KHC0429 (IFI30 IHC Kit).



Immunohistochemical analysis of paraffinembedded human lung tissue slide using KHC0429 (IFI30 IHC Kit).