

For Research Use Only

IHCeasy NFIC Ready-To-Use IHC Kit

Catalog Number: KHC0441

General Information

Sample type: FFPE tissue Cited sample type: Reactivity: Human, Mouse, Rat **Cited Reactivity:**

Assay typ Immunohistochemistry Primary antibody type: Rabbit Polyclonal Secondary antibody type: Polymer-HRP-Goat anti-Rabbit

Kit Component

Component	Size	Concentration
Antigen Retrieval Buffer	100 mL	50×
Washing Buffer	100 mL ×2	20×
Blocking Buffer	5 mL	RTU
Primary Antibody	5 mL	RTU
Secondary Antibody	5 mL	RTU
Chromogen Component A	0.2 mL	RTU
Chromogen Component B	4 mL	RTU
Signal Enhancer	5 mL	RTU
Counter Staining Reagent	5 mL	RTU
Mounting Media	5 mL	RTU
Control Slide	1 slide (Optional)	FFPE
Datasheet	1 Сору	
Manual	1 Сору	

Storage Instructions

All the reagents are stored at 2-8°C. The kit is stable for 6 months from the date of receipt.

Background

Synonyms

NFIC, also named as Nuclear factor 1 C-type, is a 508 amino acid protein, which contains 1 CTF/NF-I DNA-binding domain and belongs to the CTF/NF-I family. NFIC localizes in the nucleus and recognizes and binds the palindromic sequence 5'-TTGGCNNNNNGCCAA-3' present in viral and cellular promoters and in the origin of replication of adenovirus type 2. These proteins are individually capable of activating transcription and replication.

CTF, CTF5, NF I, NF I/C, NF1 C, NFI, NFI C, NFIC, Nuclear factor 1 C type, Nuclear factor 1/C, Nuclear factor I/C, TGGCA binding protein

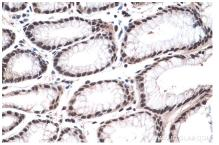
For technical support and original validation data for this product please contact: T: 1 (888) 4PTGLAB (1-888-478-4522) (toll E: proteintech@ptglab.com free in USA), or 1(312) 455-8498 (outside W: ptglab.com USA)

This product is exclusively available under Proteintech Group brand and is not available to purchase from any other manufacturer.

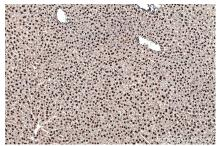
Selected Validation Data



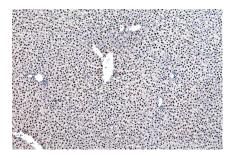
Immunohistochemical analysis of paraffinembedded human liver cancer tissue slide using KHC0441 (NFIC IHC Kit).



Immunohistochemical analysis of paraffinembedded human stomach cancer(NAT) tissue slide using KHC0441 (NFIC IHC Kit).



Immunohistochemical analysis of paraffinembedded mouse liver tissue slide using KHC0441 (NFIC IHC Kit).



Immunohistochemical analysis of paraffinembedded rat liver tissue slide using KHC0441 (NFIC IHC Kit).