



IHCeasy SERPINA3/AACT Ready-To-Use IHC Kit

Catalog Number: KHC0458

General Information

Sample type: FFPE tissue Cited sample type: Reactivity: Human Cited Reactivity: Assay type: Immunohistochemistry Primary antibody type: Mouse Monoclonal

Secondary antibody type: Polymer-HRP-Goat anti-Mouse

Kit Component

Component	Size	Concentration
Antigen Retrieval Buffer	100 mL	50×
Washing Buffer	100 mL ×2	20×
Blocking Buffer	5 mL	RTU
Primary Antibody	5 mL	RTU
Secondary Antibody	5 mL	RTU
Chromogen Component A	0.2 mL	RTU
Chromogen Component B	4 mL	RTU
Signal Enhancer	5 mL	RTU
Counter Staining Reagent	5 mL	RTU
Mounting Media	5 mL	RTU
Control Slide	1 slide (Optional)	FFPE
Datasheet	1 Copy	
Manual	1 Copy	

Storage Instructions

All the reagents are stored at 2-8°C. The kit is stable for 6 months from the date of receipt.

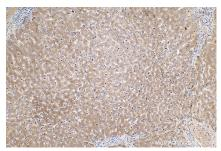
Background

Human SerpinA3, also known as Alpha 1-antichymotrypsin (AACT), is a member of the serine protease inhibitor class, and is a plasma alpha globulin glycoprotein which increases in the blood during the inflammatory process. SerpinA3, is also an inhibitor of neutrophil cathepsin G, mast cell chymases and pancreatic chymotrypsin. SerpinA3 is produced primarily in the liver, and is identified as an acute-phase inflammatory protein. SerpinA3 deficiency has been associated with liver disease. SerpinA3 has also been implicated in the pathology of a number of devastating human diseases including chronic obstructive pulmonary disease (COPD), Parkinson's disease (PD), Alzheimer's disease (AD), Stroke, Cystic Fibrosis, Cerebral Haemorrhage and Multiple System Atrophy.

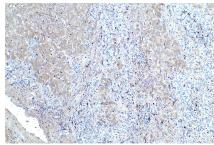
Synonyms

A1 Antichymotrypsin, A-1-Antichymotrypsin, AACT, ACT, Alpha 1 antichymotrypsin, Alpha Antichymotrypsin, GIG24, GIG25, Serpin A3, SERPINA3

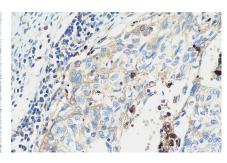
Selected Validation Data



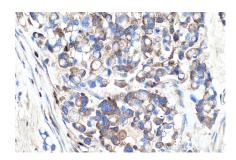
Immunohistochemical analysis of paraffinembedded human liver tissue slide using KHC0458 (Alpha Antichymotrypsin IHC Kit).



Immunohistochemical analysis of paraffinembedded human liver cancer tissue slide using KHC0458 (Alpha Antichymotrypsin IHC Kir)



Immunohistochemical analysis of paraffinembedded human cervical cancer tissue slide using KHC0458 (Alpha Antichymotrypsin IHC Kit).



Immunohistochemical analysis of paraffinembedded human colon cancer tissue slide using KHC0458 (Alpha Antichymotrypsin IHC Kit).