



IHCeasy SERPINB8 Ready-To-Use IHC Kit

Catalog Number: KHC0459

General Information

Sample type: FFPE tissue Cited sample type: Reactivity: Human Cited Reactivity: Assay type: Immunohistochemistry Primary antibody type: Rabbit Polyclonal

Secondary antibody type: Polymer-HRP-Goat anti-Rabbit

Kit Component

Antigen Retrieval Buffer 100 mL	50×
Washing Buffer 100 mL × 2	20×
Blocking Buffer 5 mL	RTU
Primary Antibody 5 mL	RTU
Secondary Antibody 5 mL	RTU
Chromogen Component A 0.2 mL	RTU
Chromogen Component B 4 mL	RTU
Signal Enhancer 5 mL	RTU
Counter Staining Reagent 5 mL	RTU
Mounting Media 5 mL	RTU
Control Slide 1 slide (Optional)	FFPE
Datasheet 1 Copy	
Manual 1 Copy	

Storage Instructions

All the reagents are stored at 2-8°C. The kit is stable for 6 months from the date of receipt.

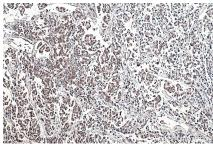
Synonyms

CAP 2, CAP2, Cytoplasmic antiproteinase 2, Peptidase inhibitor 8, PI 8, PI8, Serpin B8, SERPINB8

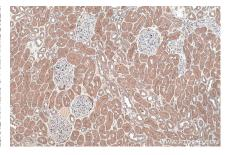
Selected Validation Data



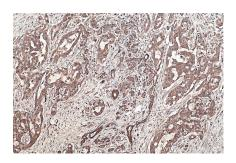
Immunohistochemical analysis of paraffinembedded human liver tissue slide using KHC0459 (SERPINB8 IHC Kit).



Immunohistochemical analysis of paraffinembedded human colon cancer tissue slide using KHC0459 (SERPINB8 IHC Kit).



Immunohistochemical analysis of paraffinembedded human kidney tissue slide using KHC0459 (SERPINB8 IHC Kit).



Immunohistochemical analysis of paraffinembedded human pancreas cancer tissue slide using KHC0459 (SERPINB8 IHC Kit).