



IHCeasy SERPINE1 Ready-To-Use IHC Kit

Catalog Number: KHC0461

General Information

Sample type: FFPE tissue Cited sample type: Reactivity: Human Cited Reactivity: Assay type: Immunohistochemistry Primary antibody type: Rabbit Polyclonal

Secondary antibody type: Polymer-HRP-Goat anti-Rabbit

Kit Component

Component	Size	Concentration
Antigen Retrieval Buffer	100 mL	50×
Washing Buffer	100 mL ×2	20×
Blocking Buffer	5 mL	RTU
Primary Antibody	5 mL	RTU
Secondary Antibody	5 mL	RTU
Chromogen Component A	0.2 mL	RTU
Chromogen Component B	4 mL	RTU
Signal Enhancer	5 mL	RTU
Counter Staining Reagent	5 mL	RTU
Mounting Media	5 mL	RTU
Control Slide	1 slide (Optional)	FFPE
Datasheet	1 Copy	
Manual	1 Copy	

Storage Instructions

All the reagents are stored at 2-8°C. The kit is stable for 6 months from the date of receipt.

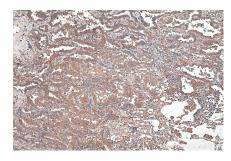
Background

SERPINE1, also named as Plasminogen activator inhibitor type 1 (PAI-1), is a member of the serine protease inhibitor (SERPIN) superfamily. PAI-1 is the principal inhibitor of tPA and uPA, and hence is an inhibitor of fibrinolysis. Defects in this gene are the cause of plasminogen activator inhibitor-1 deficiency (PAI-1 deficiency), and high concentrations of the gene product are associated with thrombophilia.

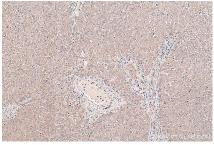
Synonyms

PAI, PAI 1, PAI1, PAI-1, PLANH1, Serpin E1, SERPINE1, PAI-1

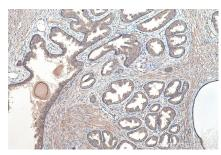
Selected Validation Data



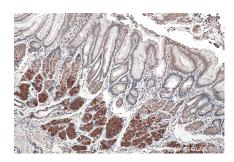
Immunohistochemical analysis of paraffinembedded human lung cancer tissue slide using KHC0461 (SERPINE1 IHC Kit).



Immunohistochemical analysis of paraffinembedded human liver tissue slide using KHC0461 (SERPINE1 IHC Kit).



Immunohistochemical analysis of paraffinembedded human prostate cancer tissue slide using KHC0461 (SERPINE1 IHC Kit).



Immunohistochemical analysis of paraffinembedded human stomach cancer(NAT) tissue slide using KHC0461 (SERPINE1 IHC Kir)