



IHCeasy SFRP4 Ready-To-Use IHC Kit

Catalog Number: KHC0475

General Information

Sample type: FFPE tissue Cited sample type: Reactivity: Human Cited Reactivity: Assay type: Immunohistochemistry Primary antibody type: Rabbit Polyclonal

Secondary antibody type: Polymer-HRP-Goat anti-Rabbit

Kit Component

Component	Size	Concentration
Antigen Retrieval Buffer	100 mL	50×
Washing Buffer	100 mL ×2	20×
Blocking Buffer	5 mL	RTU
Primary Antibody	5 mL	RTU
Secondary Antibody	5 mL	RTU
Chromogen Component A	0.2 mL	RTU
Chromogen Component B	4 mL	RTU
Signal Enhancer	5 mL	RTU
Counter Staining Reagent	5 mL	RTU
Mounting Media	5 mL	RTU
Control Slide	1 slide (Optional)	FFPE
Datasheet	1 Copy	
Manual	1 Copy	

Storage Instructions

All the reagents are stored at 2-8°C. The kit is stable for 6 months from the date of receipt.

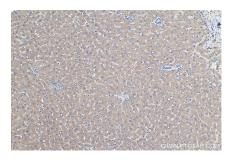
Background

Secreted frizzled-related protein 4 (SFRP4) is a member of the SFRP family that contains a cysteine-rich domain homologous to the putative Wnt-binding site of Frizzled proteins. SFRP4 functions as a suppressor of tumor growth via inhibition of the Wnt signaling pathway. Downregulation or deletion of SFRP4 has been reported in several cancers and cell lines such as endometrial cancer, ovarian cancer, lung cancer and others.

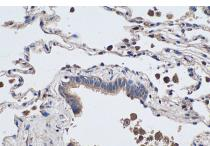
Synonyms

FRP 4, FRPHE, sFRP 4, SFRP4

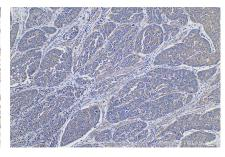
Selected Validation Data



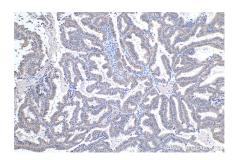
Immunohistochemical analysis of paraffinembedded human liver tissue slide using KHC0475 (SFRP4 IHC Kit).



Immunohistochemical analysis of paraffinembedded human lung tissue slide using KHC0475 (SFRP4 IHC Kit).



Immunohistochemical analysis of paraffinembedded human oesophagus cancer tissue slide using KHC0475 (SFRP4 IHC Kit).



Immunohistochemical analysis of paraffinembedded human ovary tumor tissue slide using KHC0475 (SFRP4 IHC Kit).