



# IHCeasy CD71 Ready-To-Use IHC Kit

Catalog Number: KHC0496

**General Information** 

Sample type: FFPE tissue Cited sample type: Reactivity: Human Cited Reactivity: Assay type: Immunohistochemistry Primary antibody type: Mouse Monoclonal

Secondary antibody type: Polymer-HRP-Goat anti-Mouse

#### Kit Component

Component	Size	Concentration
Antigen Retrieval Buffer	100 mL	50×
Washing Buffer	100 mL ×2	20×
Blocking Buffer	5 mL	RTU
Primary Antibody	5 mL	RTU
Secondary Antibody	5 mL	RTU
Chromogen Component A	0.2 mL	RTU
Chromogen Component B	4 mL	RTU
Signal Enhancer	5 mL	RTU
Counter Staining Reagent	5 mL	RTU
Mounting Media	5 mL	RTU
Control Slide	1 slide (Optional)	FFPE
Datasheet	1 Copy	
Manual	1 Copy	

## **Storage Instructions**

All the reagents are stored at 2-8°C. The kit is stable for 6 months from the date of receipt.

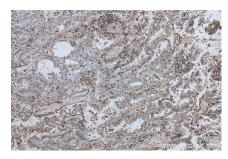
## Background

CD71, also known as transferrin receptor protein 1 (TfR1), is a transmembrane glycoprotein composed of two disulfide-linked monomers. Each monomer binds one holo-transferrin molecule creating an iron-Tf-TfR complex which enters the cell by endocytosis. CD71 is present on actively proliferating cells and is essential for iron transport into proliferating cells.

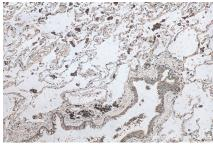
#### **Synonyms**

CD71, p90, sTfR, T9, TFR, TFR1, TFRC, TR, Transferrin receptor protein 1, TRFR

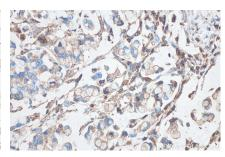
## Selected Validation Data



Immunohistochemical analysis of paraffinembedded human lung cancer tissue slide using KHC0496 (CD71 IHC Kit).



Immunohistochemical analysis of paraffinembedded human lung cancer(NAT) tissue slide using KHC0496 (CD71 IHC Kit).



Immunohistochemical analysis of paraffinembedded human colon cancer tissue slide using KHC0496 (CD71 IHC Kit).



Immunohistochemical analysis of paraffinembedded human placenta tissue slide using KHC0496 (CD71 IHC Kit).