

For Research Use Only

IHCeasy GYS1 Ready-To-Use IHC Kit

Catalog Number: KHC0498

General Information

Sample type: FFPE tissue Cited sample type: Reactivity: Human, Mouse, Rat **Cited Reactivity:**

Assay typ Immunohistochemistry Primary antibody type: Rabbit Polyclonal Secondary antibody type: Polymer-HRP-Goat anti-Rabbit

Kit Component

Component	Size	Concentration
Antigen Retrieval Buffer	100 mL	50×
Washing Buffer	100 mL ×2	20×
Blocking Buffer	5 mL	RTU
Primary Antibody	5 mL	RTU
Secondary Antibody	5 mL	RTU
Chromogen Component A	0.2 mL	RTU
Chromogen Component B	4 mL	RTU
Signal Enhancer	5 mL	RTU
Counter Staining Reagent	5 mL	RTU
Mounting Media	5 mL	RTU
Control Slide	1 slide (Optional)	FFPE
Datasheet	1 Сору	
Manual	1 Сору	

Storage Instructions

All the reagents are stored at 2-8°C. The kit is stable for 6 months from the date of receipt.

Background

GYS1(Glycogen [starch] synthase, muscle) is the the rate limiting enzyme of the insulin-induced glycogenesis, transferring glucose units from UDP-Glc to a glycogen primer. It catalyzes the linear addition of glucose residues to the branching structure of glycogen, providing a convenient store of glucose for times of metabolic need. This protein has 2 isoforms produced by alternative splicing.

Synonyms

glycogen synthase 1 (muscle), GSY, GYS, GYS1

For technical support and original validation data for this product please contact: T: 1 (888) 4PTGLAB (1-888-478-4522) (toll E: proteintech@ptglab.com free in USA), or 1(312) 455-8498 (outside W: ptglab.com USA)

This product is exclusively available under Proteintech Group brand and is not available to purchase from any other manufacturer.

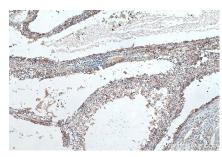
Selected Validation Data



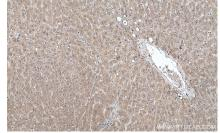
Immunohistochemical analysis of paraffinembedded human colon tissue slide using KHC0498 (GYS1 IHC Kit).

Immunohistochemical analysis of paraffinembedded human colon cancer tissue slide using KHC0498 (GYS1 IHC Kit).

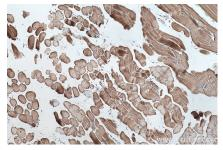
Immunohistochemical analysis of paraffinembedded human kidney tissue slide using KHC0498 (GYS1 IHC Kit).



Immunohistochemical analysis of paraffinembedded human renal cell carcinoma tissue slide using KHC0498 (GYS1 IHC Kit).



Immunohistochemical analysis of paraffinembedded human liver tissue slide using KHC0498 (GYS1 IHC Kit).



Immunohistochemical analysis of paraffinembedded mouse skeletal muscle tissue slide using KHC0498 (GYS1 IHC Kit).



Immunohistochemical analysis of paraffinembedded rat skeletal muscle tissue slide using KHC0498 (GYS1 IHC Kit).