

#### For Research Use Only

# IHCeasy GRHPR Ready-To-Use IHC Kit

## Catalog Number: KHC0520

#### **General Information**

Sample type: FFPE tissue Cited sample type: Reactivity: Human, Mouse, Rat **Cited Reactivity:** 

Assay type: Immunohistochemistry Primary antibody type: Rabbit Polyclonal Secondary antibody type: Polymer-HRP-Goat anti-Rabbit

## **Kit Component**

Component	Size	Concentration
Antigen Retrieval Buffer	100 mL	50×
Washing Buffer	100 mL ×2	20×
Blocking Buffer	5 mL	RTU
Primary Antibody	5 mL	RTU
Secondary Antibody	5 mL	RTU
Chromogen Component A	0.2 mL	RTU
Chromogen Component B	4 mL	RTU
Signal Enhancer	5 mL	RTU
Counter Staining Reagent	5 mL	RTU
Mounting Media	5 mL	RTU
Control Slide	1 slide (Optional)	FFPE
Datasheet	1 Сору	
Manual	1 Сору	

## **Storage Instructions**

All the reagents are stored at 2-8°C. The kit is stable for 6 months from the date of receipt.

Background

GRHPR(Glyoxylate reductase/hydroxypyruvate reductase) is also named as GLXR and belongs to the D-isomer specific 2-hydroxyacid dehydrogenase family. It has glyoxylate reductase (GR), hydroxypyruvate reductase (HPR) and D-glycerate dehydrogenase (DGDH) activities. Defects in GRHPR are the cause of hyperoxaluria primary type 2 (HP2). It can exsit as a homodimer.

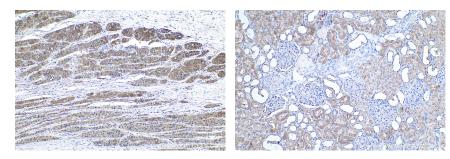
#### **Synonyms**

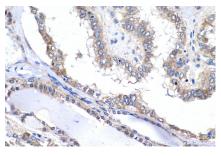
GLXR, GLYD, GRHPR, PH2

For technical support and original validation data for this product please contact: T: 1 (888) 4PTGLAB (1-888-478-4522) (toll E: proteintech@ptglab.com free in USA), or 1(312) 455-8498 (outside W: ptglab.com USA)

This product is exclusively available under Proteintech Group brand and is not available to purchase from any other manufacturer.

#### Selected Validation Data

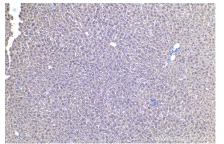




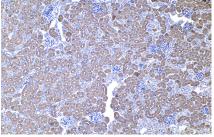
Immunohistochemical analysis of paraffinembedded human liver cancer tissue slide using KHC0520 (GRHPR IHC Kit).

Immunohistochemical analysis of paraffinembedded human kidney tissue slide using KHC0520 (GRHPR IHC Kit).

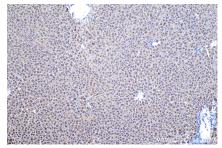
Immunohistochemical analysis of paraffinembedded human thyroid cancer tissue slide using KHC0520 (GRHPR IHC Kit).



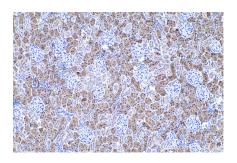
Immunohistochemical analysis of paraffinembedded mouse liver tissue slide using KHC0520 (GRHPR IHC Kit).



Immunohistochemical analysis of paraffinembedded mouse kidney tissue slide using KHC0520 (GRHPR IHC Kit).



Immunohistochemical analysis of paraffinembedded rat liver tissue slide using KHC0520 (GRHPR IHC Kit).



Immunohistochemical analysis of paraffinembedded rat kidney tissue slide using KHC0520 (GRHPR IHC Kit).