



# IHCeasy S100A11 Ready-To-Use IHC Kit

Catalog Number: KHC0550

**General Information** 

Sample type: FFPE tissue Cited sample type: Reactivity: Human Cited Reactivity: Assay type: Immunohistochemistry Primary antibody type: Mouse Monoclonal

Secondary antibody type: Polymer-HRP-Goat anti-Mouse

### Kit Component

Component	Size	Concentration
Antigen Retrieval Buffer	100 mL	50×
Washing Buffer	100 mL ×2	20×
Blocking Buffer	5 mL	RTU
Primary Antibody	5 mL	RTU
Secondary Antibody	5 mL	RTU
Chromogen Component A	0.2 mL	RTU
Chromogen Component B	4 mL	RTU
Signal Enhancer	5 mL	RTU
Counter Staining Reagent	5 mL	RTU
Mounting Media	5 mL	RTU
Control Slide	1 slide (Optional)	FFPE
Datasheet	1 Copy	
Manual	1 Copy	

## **Storage Instructions**

All the reagents are stored at 2-8°C. The kit is stable for 6 months from the date of receipt.

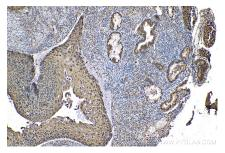
### Background

S100A11, also named as MLN 70, Calgizzarin and S100C, belongs to the S-100 family. It facilitates the differentiation and the cornification of keratinocytes. The naming of S100A11 systematically arises from its membership of the S100 protein family, named after their solubility in 100% saturated ammonium sulfate solution. First discovered in 1989, S100A11 has since been proposed to have direct biological functions in an assortment of physiological processes such as endo- and exocytosis, regulation of enzyme activity, cell growth and regulation, apoptosis and inflammation.

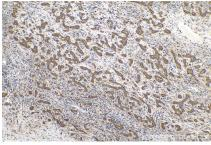
#### **Synonyms**

Calgizzarin, MLN 70, MLN70, Protein S100 A11, Protein S100 C, S100A11, S100C

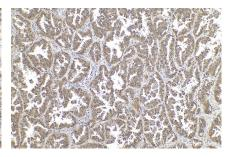
### Selected Validation Data



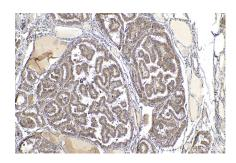
Immunohistochemical analysis of paraffinembedded human cervical cancer tissue slide using KHC0550 (S100A11 IHC Kit).



Immunohistochemical analysis of paraffinembedded human liver cancer tissue slide using KHC0550 (S100A11 IHC Kit).



Immunohistochemical analysis of paraffinembedded human lung cancer tissue slide using KHC0550 (S100A11 IHC Kit).



Immunohistochemical analysis of paraffinembedded human thyroid cancer tissue slide using KHC0550 (S100A11 IHC Kit).