

For Research Use Only

IHCeasy HADH Ready-To-Use IHC Kit

Catalog Number: KHC0552

General Information

Sample type: FFPE tissue Cited sample type: Reactivity: Human **Cited Reactivity:**

Assay typ Immunohistochemistry Primary antibody type: Rabbit Polyclonal Secondary antibody type: Polymer-HRP-Goat anti-Rabbit

Kit Component

Component	Size	Concentration
Antigen Retrieval Buffer	100 mL	50×
Washing Buffer	100 mL ×2	20×
Blocking Buffer	5 mL	RTU
Primary Antibody	5 mL	RTU
Secondary Antibody	5 mL	RTU
Chromogen Component A	0.2 mL	RTU
Chromogen Component B	4 mL	RTU
Signal Enhancer	5 mL	RTU
Counter Staining Reagent	5 mL	RTU
Mounting Media	5 mL	RTU
Control Slide	1 slide (Optional)	FFPE
Datasheet	1 Сору	
Manual	1 Сору	

Storage Instructions

All the reagents are stored at 2-8°C. The kit is stable for 6 months from the date of receipt.

Background

HADH(Hydroxyacyl-coenzyme A dehydrogenase, mitochondrial) is also named as HAD, HADHSC, SCHAD and belongs to the 3-hydroxyacyl-CoA dehydrogenase family. It catalyzes the reversible dehydrogenation of 3-hydroxyacyl-CoAs to their corresponding 3-ketoacyl-CoAs with concomitant reduction of NAD to NADH and exerts it highest activity toward 3-hydroxydecanoyl-CoA.

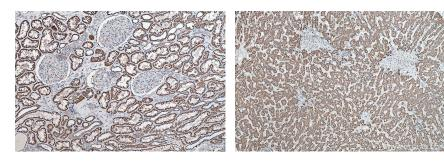
Synonyms

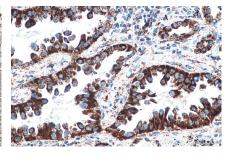
HAD, HADH, HADH1, HADHSC, HCDH, HHF4, M/SCHAD, SCHAD

For technical support and original validation data for this product please contact: T: 1 (888) 4PTGLAB (1-888-478-4522) (toll E: proteintech@ptglab.com free in USA), or 1(312) 455-8498 (outside W: ptglab.com USA)

This product is exclusively available under Proteintech Group brand and is not available to purchase from any other manufacturer.

Selected Validation Data

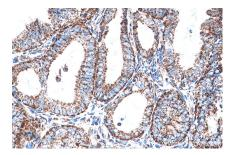




Immunohistochemical analysis of paraffinembedded human kidney tissue slide using KHC0552 (HADH IHC Kit).

Immunohistochemical analysis of paraffinembedded human liver cancer tissue slide using KHC0552 (HADH IHC Kit).

Immunohistochemical analysis of paraffinembedded human lung cancer tissue slide using KHC0552 (HADH IHC Kit).



Immunohistochemical analysis of paraffinembedded human ovary tumor tissue slide using KHC0552 (HADH IHC Kit).