



IHCeasy MTHFD1 Ready-To-Use IHC Kit

Catalog Number: KHC0578

General Information

Sample type: FFPE tissue Cited sample type: Reactivity: Human, Mouse, Rat Cited Reactivity: Assay type: Immunohistochemistry Primary antibody type: Mouse Monoclonal

Secondary antibody type: Polymer-HRP-Goat anti-Mouse

Kit Component

Antigen Retrieval Buffer 100 mL	50×
Washing Buffer 100 mL × 2	20×
Blocking Buffer 5 mL	RTU
Primary Antibody 5 mL	RTU
Secondary Antibody 5 mL	RTU
Chromogen Component A 0.2 mL	RTU
Chromogen Component B 4 mL	RTU
Signal Enhancer 5 mL	RTU
Counter Staining Reagent 5 mL	RTU
Mounting Media 5 mL	RTU
Control Slide 1 slide (Optional)	FFPE
Datasheet 1 Copy	
Manual 1 Copy	

Storage Instructions

All the reagents are stored at 2-8°C. The kit is stable for 6 months from the date of receipt.

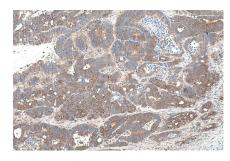
Background

MTHFD1 is a trifunctional enzyme involved in the pathway tetrahydrofolate interconversion, which is part of One-carbon metabolism. MTHFD1 is associated with HCC and CRC progression. It has been reported that MTHFD-deficient patient fibroblasts exhibit enriched MTHFD1 in the nucleus which is critical for de novo dTMP synthesis.

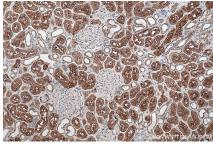
Synonyms

MTHFC, MTHFD, MTHFD1

Selected Validation Data



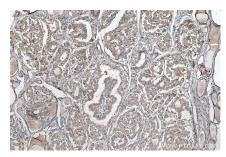
Immunohistochemical analysis of paraffinembedded human colon cancer tissue slide using KHC0578 (MTHFD1 IHC Kit).



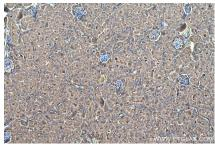
Immunohistochemical analysis of paraffinembedded human kidney tissue slide using KHC0578 (MTHFD1 IHC Kit).



Immunohistochemical analysis of paraffinembedded human liver cancer tissue slide using KHC0578 (MTHFD1 IHC Kit).



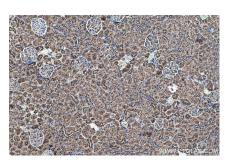
Immunohistochemical analysis of paraffinembedded human thyroid cancer tissue slide using KHC0578 (MTHFD1 IHC Kit).



Immunohistochemical analysis of paraffinembedded mouse kidney tissue slide using KHC0578 (MTHFD1 IHC Kit).



Immunohistochemical analysis of paraffinembedded mouse liver tissue slide using KHC0578 (MTHFD1 IHC Kit).



Immunohistochemical analysis of paraffinembedded rat kidney tissue slide using KHC0578 (MTHFD1 IHC Kit).



Immunohistochemical analysis of paraffinembedded rat liver tissue slide using KHC0578 (MTHFD1 IHC Kit).