

For Research Use Only

IHCeasy IDH2 Ready-To-Use IHC Kit

Catalog Number: KHC0580

General Information

Sample type: FFPE tissue Cited sample type: Reactivity: Human, Mouse, Rat **Cited Reactivity:**

Assay typ Immunohistochemistry Primary antibody type: Rabbit Polyclonal Secondary antibody type: Polymer-HRP-Goat anti-Rabbit

Kit Component

Component	Size	Concentration
Antigen Retrieval Buffer	100 mL	50×
Washing Buffer	100 mL ×2	20×
Blocking Buffer	5 mL	RTU
Primary Antibody	5 mL	RTU
Secondary Antibody	5 mL	RTU
Chromogen Component A	0.2 mL	RTU
Chromogen Component B	4 mL	RTU
Signal Enhancer	5 mL	RTU
Counter Staining Reagent	5 mL	RTU
Mounting Media	5 mL	RTU
Control Slide	1 slide (Optional)	FFPE
Datasheet	1 Сору	
Manual	1 Сору	

Storage Instructions

All the reagents are stored at 2-8°C. The kit is stable for 6 months from the date of receipt.

Background

IDH2, also named as IDP and ICD-M, belongs to the isocitrate and isopropylmalate dehydrogenases family. It plays a role in intermediary metabolism and energy production. IDH2 is a mitochondrial NADP-dependent isocitrate dehydrogenase that catalyzes oxidative decarboxylation of isocitrate to alpha-ketoglutarate, producing NADPH. It may tightly associate or interact with the pyruvate dehydrogenase complex. IDH1 and IDH2 mutations could also contribute to tumorigenesis and cancer progression through increased mutagenesis.

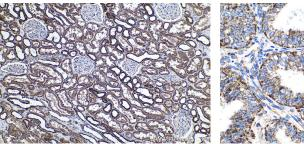
Synonyms

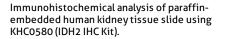
ICD M, IDH, IDH2, IDHM, IDP, IDPM, mNADP IDH, NADP(+) specific ICDH, Oxalosuccinate decarboxylase

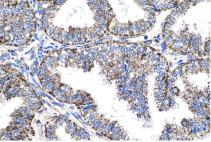
For technical support and original validation data for this product please contact: T: 1 (888) 4PTGLAB (1-888-478-4522) (toll E: proteintech@ptglab.com free in USA), or 1(312) 455-8498 (outside W: ptglab.com USA)

This product is exclusively available under Proteintech Group brand and is not available to purchase from any other manufacturer.

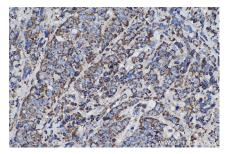
Selected Validation Data



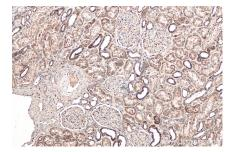




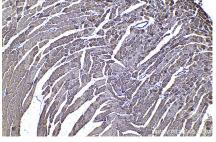
Immunohistochemical analysis of paraffinembedded human ovary tumor tissue slide using KHC0580 (IDH2 IHC Kit).



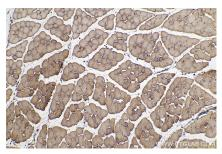
Immunohistochemical analysis of paraffinembedded human colon cancer tissue slide using KHC0580 (IDH2 IHC Kit).



Immunohistochemical analysis of paraffinembedded human kidney tissue slide using KHC0580 (IDH2 IHC Kit).



Immunohistochemical analysis of paraffinembedded mouse heart tissue slide using KHC0580 (IDH2 IHC Kit).



Immunohistochemical analysis of paraffinembedded mouse skeletal muscle tissue slide using KHC0580 (IDH2 IHC Kit).



Immunohistochemical analysis of paraffinembedded rat heart tissue slide using KHC0580 (IDH2 IHC Kit).

Immunohistochemical analysis of paraffinembedded rat skeletal muscle tissue slide using KHC0580 (IDH2 IHC Kit).