

For Research Use Only

IHCeasy RPS14 Ready-To-Use IHC Kit

Catalog Number: KHC0595

General Information

Sample type: FFPE tissue Cited sample type: Reactivity: Human **Cited Reactivity:**

Assay typ Immunohistochemistry Primary antibody type: Mouse Monoclonal Secondary antibody type: Polymer-HRP-Goat anti-Mouse

Kit Component

Component	Size	Concentration
Antigen Retrieval Buffer	100 mL	50×
Washing Buffer	100 mL ×2	20×
Blocking Buffer	5 mL	RTU
Primary Antibody	5 mL	RTU
Secondary Antibody	5 mL	RTU
Chromogen Component A	0.2 mL	RTU
Chromogen Component B	4 mL	RTU
Signal Enhancer	5 mL	RTU
Counter Staining Reagent	5 mL	RTU
Mounting Media	5 mL	RTU
Control Slide	1 slide (Optional)	FFPE
Datasheet	1 Сору	
Manual	1 Сору	

Storage Instructions

All the reagents are stored at 2-8°C. The kit is stable for 6 months from the date of receipt.

Background

The mammalian ribosome consists of 4 RNA species and approximately 80 different proteins. The ribosomal proteins are encoded by complex gene families that include at least 1 active intron-containing gene and multiple processed pseudogenes. The RPS14 gene, encoding a ribosomal protein that belongs to the 40S ribosome, and mapping to the commonly deleted region (CDR) of the 5q- syndrome, shows haploinsufficiency in the CD34+ cells of patients with this disorder.

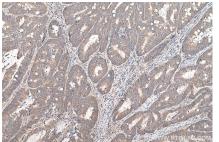
Synonyms

40S ribosomal protein S14, EMTB, ribosomal protein S14, RPS14

For technical support and original validation data for this product please contact: T: 1 (888) 4PTGLAB (1-888-478-4522) (toll E: proteintech@ptglab.com free in USA), or 1(312) 455-8498 (outside W: ptglab.com USA)

This product is exclusively available under Proteintech Group brand and is not available to purchase from any other manufacturer.

Selected Validation Data

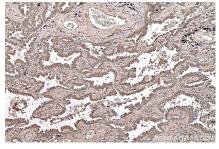


Immunohistochemical analysis of paraffinembedded human colon cancer tissue slide using KHC0595 (RPS14 IHC Kit).

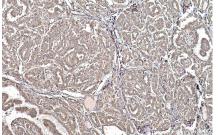


Immunohistochemical analysis of paraffin-embedded human liver cancer tissue slide

using KHC0595 (RPS14 IHC Kit).



Immunohistochemical analysis of paraffin-embedded human lung cancer tissue slide using KHC0595 (RPS14 IHC Kit).



Immunohistochemical analysis of paraffin-embedded human thyroid cancer tissue slide using KHC0595 (RPS14 IHC Kit).

Immunohistochemical analysis of paraffin-embedded human urothelial carcinoma tissue slide using KHC0595 (RPS14 IHC Kit).