



## IHCeasy FAU Ready-To-Use IHC Kit

Catalog Number: KHC1008

**General Information** 

Sample type: FFPE tissue Cited sample type: Reactivity: Human, Mouse, Rat Cited Reactivity: Assay type: Immunohistochemistry Primary antibody type: Rabbit Polyclonal

Secondary antibody type: Polymer-HRP-Goat anti-Rabbit

## Kit Component

Component	Size	Concentration
Antigen Retrieval Buffer	100 mL	50×
Washing Buffer	100 mL ×2	20×
Blocking Buffer	5 mL	RTU
Primary Antibody	5 mL	RTU
Secondary Antibody	5 mL	RTU
Chromogen Component A	0.2 mL	RTU
Chromogen Component B	4 mL	RTU
Signal Enhancer	5 mL	RTU
Counter Staining Reagent	5 mL	RTU
Mounting Media	5 mL	RTU
Control Slide	1 slide (Optional)	FFPE
Datasheet	1 Copy	
Manual	1 Copy	

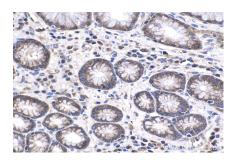
**Storage Instructions** 

All the reagents are stored at 2-8°C. The kit is stable for 6 months from the date of receipt.

Synonyms

asr1, FAU, FAU1, Fub1, Fubi, MNSFbeta, RPS30, Ubiquitin like protein FUBI

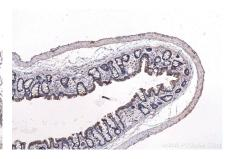
## **Selected Validation Data**



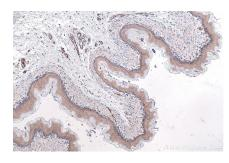
Immunohistochemical analysis of paraffinembedded human stomach cancer tissue slide using KHC1008 (FAU IHC Kit).



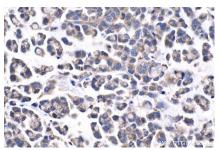
Immunohistochemical analysis of paraffinembedded mouse stomach tissue slide using KHC1008 (FAU IHC Kit).



Immunohistochemical analysis of paraffinembedded rat colon tissue slide using KHC1008 (FAU IHC Kit).



Immunohistochemical analysis of paraffinembedded rat oesophagus tissue slide using KHC1008 (FAU IHC Kit).



Immunohistochemical analysis of paraffinembedded human colon cancer tissue slide using KHC1008 (FAU IHC Kit).